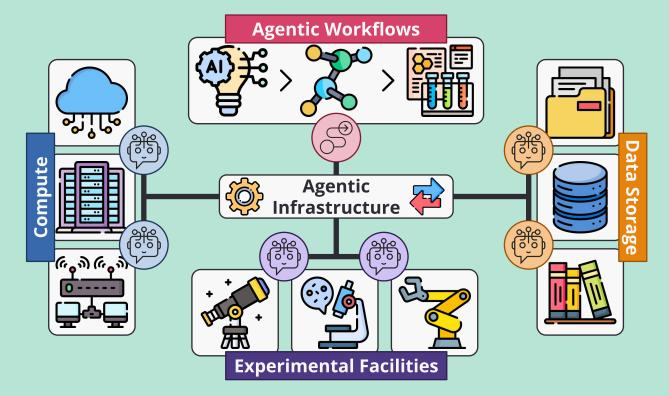


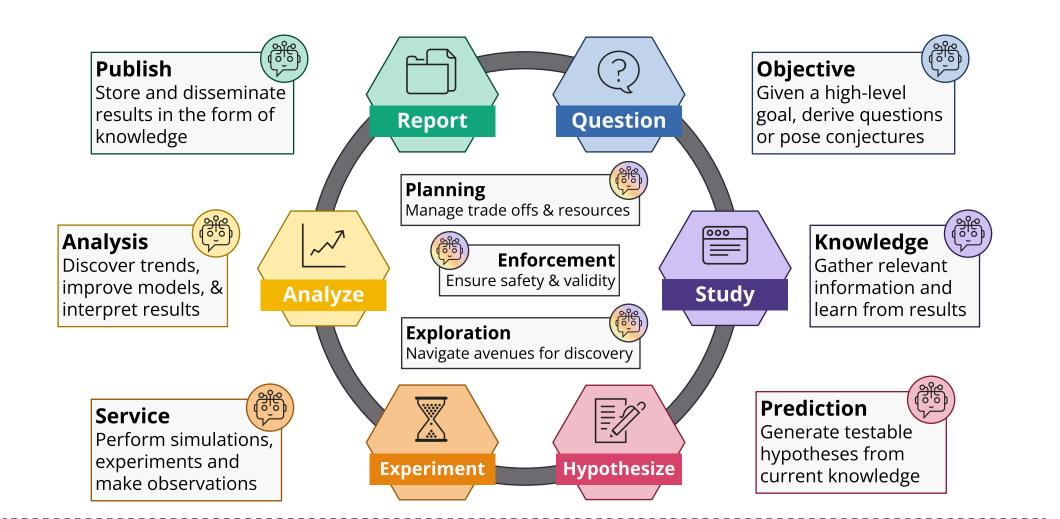
Empowering Scientific Workflows with Federated Agents

J. Gregory Pauloski, Yadu Babuji, Ryan Chard, Kyle Chard & Ian Foster

Abstract

Agentic systems are exploding in popularity in the AI community; however, existing frameworks do not integrate well with research infrastructure (RI). Academy is a middleware for deploying autonomous agents across federated RI (HPC clusters, experimental facilities, and data repositories). Academy provides abstractions for expressing stateful agents, managing asynchronous agent coordination, and distributed deployment across heterogeneous resources.





Agentic Discovery: Closing the Loop with Cooperative Agents

Federations of cooperative agents—deliberative, reactive, embodied, and more will augment, and often replace, the human-in-the-loop in scientific endeavors. This prediction originates from two observations: human decision making tasks limit the rate of discovery and advancements in agentic systems are converging to a point where the complete scientific method (described above in the center loop) can be carried out autonomously by specialized agents.

- Mailbox

Control

Handles

State

Agent

Mailbox

Client

Background

An **agent** is a program that can perform actions independently or semi-autonomously on behalf of a client or other agent.

Extension of **actor** model: local state and communication via asynchronous message passing.

Agent defined by **actions** it can perform, control loops that define autonomous behavior, and **local state**.

Agents come in many forms: deliberative/intelligent, reactive/ observer, service, resource, embodied, learning, composite.

Multi-agent systems enable complex problem solving and emergent behavior through the cooperation of simple, specialized agents.

Academy: Build & Deploy Stateful Agents

What is the goal? A modular and extensible middleware providing primitives necessary to build and deploy arbitrary autonomous agents across federated research infrastructure.

How do I write agents? Python classes (below) with methods decorated as actions that other agents can request and control *loops* that enable autonomous behavior and interaction.

How do I launch agents? In a local thread- or process-pool, distributed across a cluster with Parsl, or on federated resources with Globus Compute.

How do clients and agents communicate? Handles are references to remote agents that translate method calls into messages that are asynchronously communicated via mailboxes (unique per agent) managed by an exchange.

How is this different from AutoGen/LangChain/etc? Academy supports scientific applications (async & longrunning execution, heterogeneous resources, high-throughput data flow, dynamic resource availability) whereas existing frameworks focus on improving reasoning capabilites of LLMs.

import time, threading

class Example(Behavior):

@action

@loop

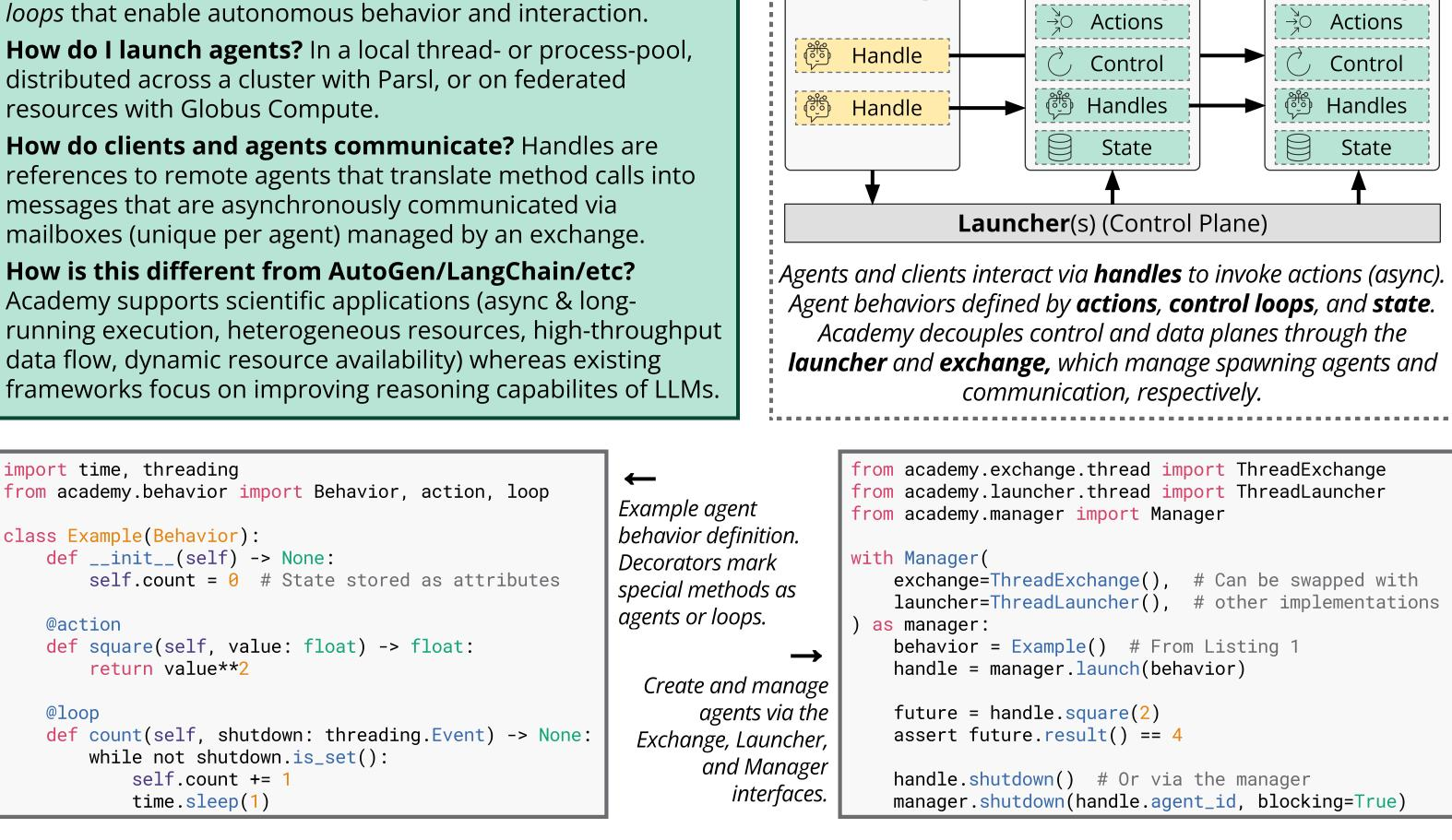
def __init__(self) -> None:

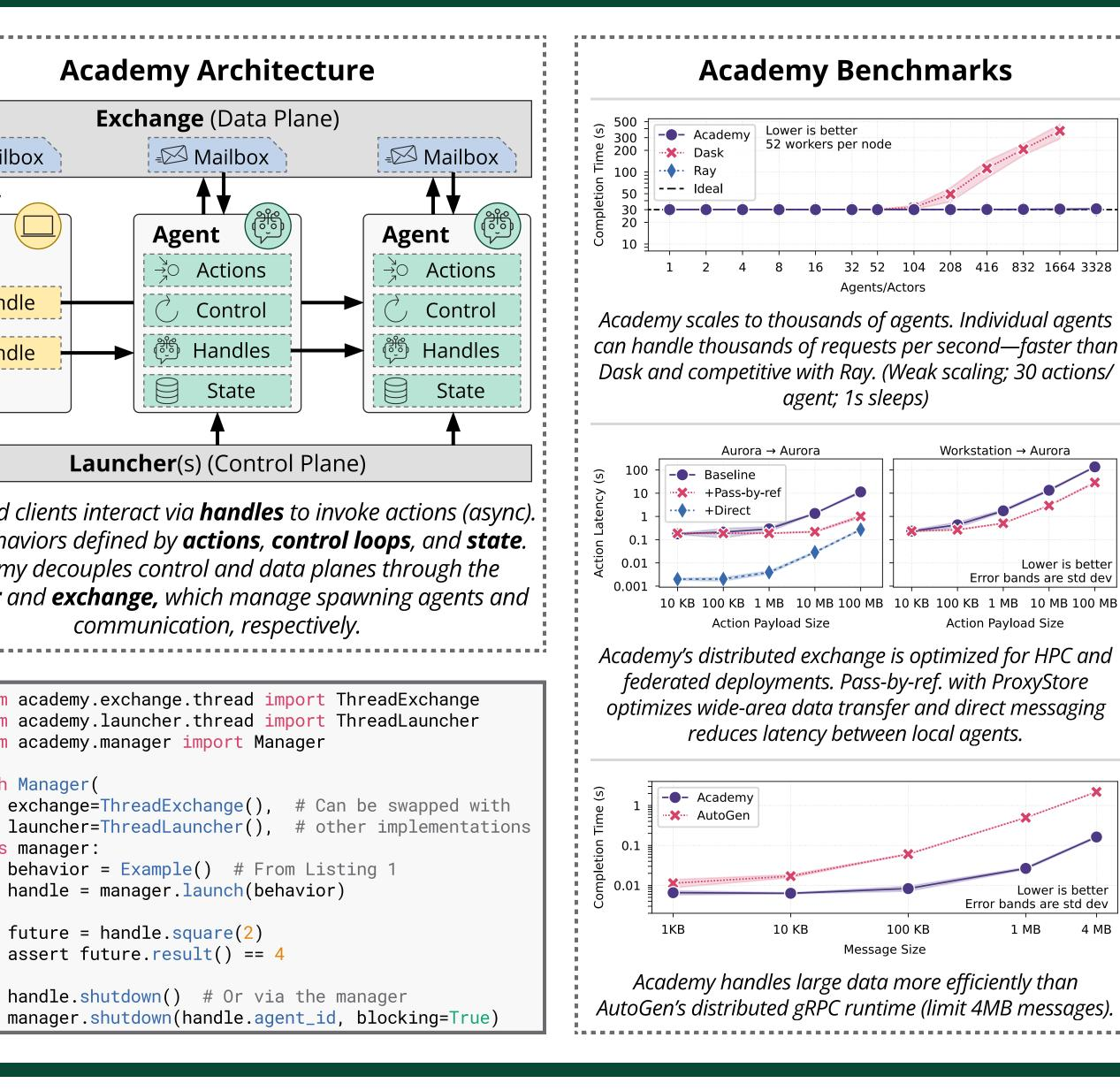
return value**2

while not shutdown.is_set():

self.count += 1

time.sleep(1)





MOFA: GenAl Materials Discovery

Metal organic framework (MOF): porous polymers for gas storage **Goal:** Discover high-performing MOFs for carbon capture apps **Methods:** Combine generative AI and simulation to efficiently navigates the intractable combinatorial space of MOF structures: 1. A generative AI model produces candidate ligands 2. Ligands are combined with metal clusters to assemble MOFs

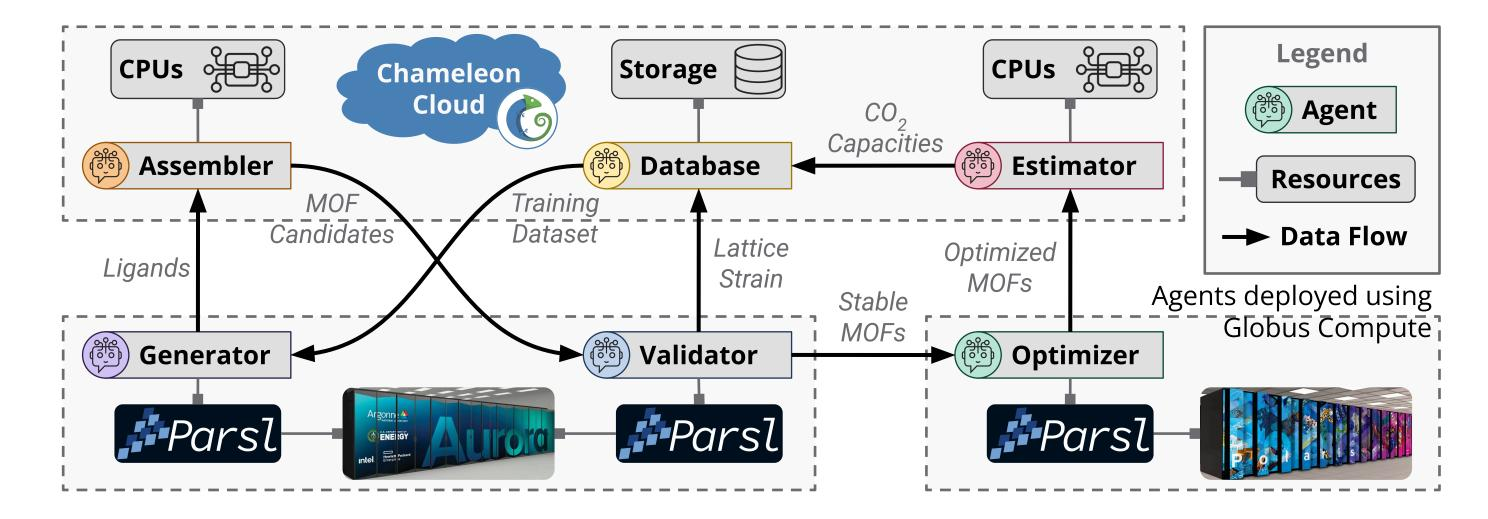
- 3. MOFs are screened/validated using many MD simulations
- 4. CO2 adsorption is simulated and recorded to a database
- 5. GenAI model is periodically retrained on the accumulated results

Benefits of Agentic MOFA

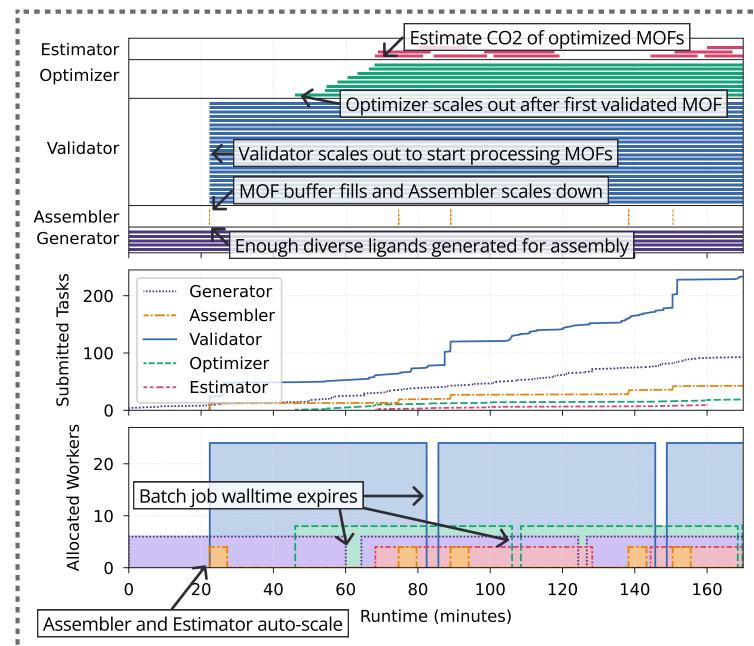
- Agents deployed on the resource bestsuited for the agent's responsibilities
- Agents scale resources in or out based on local state (i.e., workload)
- Loose coupling == easy to swap agent implementations w/ same behavior
- Easier integration of new agents. E.g., embodied agent in self-driving labs that synthesizes and evaluates best MOFs

labs

Globus Intervention



Argonne



Execution trace over three hours. (Top) Active tasks per agent. The y-axis *height represents the maximum size of the resource pool allocated by* each agent (i.e., CPUs or GPUs). Assembler tasks are short and infrequent. (Middle) Cumulative tasks submitted per agent. (Bottom) Active workers allocated in each agent's resource pool. Worker allocations vary with demand (as in Assembler and Estimator) or batch job wall times (as in Generator, Validator, and Optimizer).

jgpauloski@uchicago.edu github.com/proxystore/academy



4 MB